# Zirkonzahn

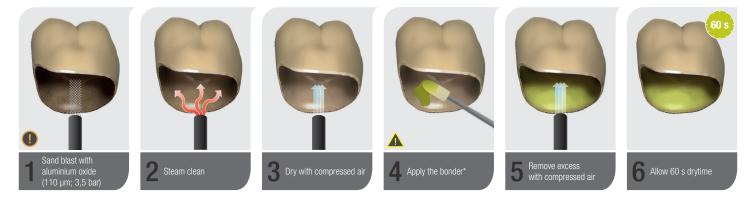
## **General instructions** Cementation of a zirconia crown

### **Required tools and materials**

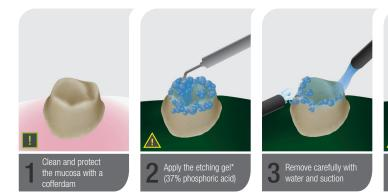


\* ATTENTION! Please follow respective instructions from the manufacturer! Differences are possible due to simplified process descriptions.

#### 1. Pre-treatment/cleaning of the zirconia crown



2. Pre-treatment/cleaning of the prepared teeth



3. Crown cementation

Apply the primer and let it dry (30 s)

໌ 30 s

50 µm

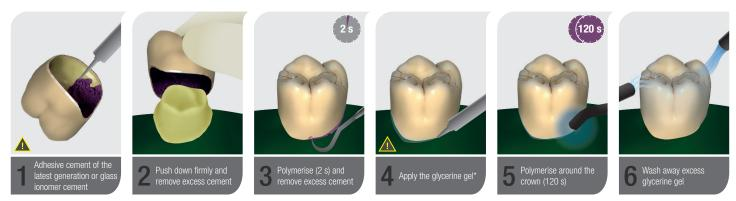
\* ATTENTION! Please follow the respective instructions from the manufacturer! Differences are possible due to simplified descriptions.

110 µr Recommendation for the preparation of the teeth:

Clean the teeth and remove plaque. Protect mucosa

250 µm

Sandblast Prettau® 4 Anterior® (magnification 5000 x)



All information is subject to change. Errors and omissions excepted. Version: 01/03/2019